# Y11 Parent Information Evening

### GCSE exams 2024




Mrs Jesson Mrs Flaherty Miss Geary Ms Bailey **Mrs Crompton** Mrs Bowden Mr Jackson **Mrs Spacey** Mrs Barnfather

**DHT** Curriculum AHT Sixth Form &KS4 AAHT Attainment and Progress KS4 Data Analyst & Exams Manager Admin Assistant Assessment AAHT English and Literacy FTL Maths **FTL Science** AAHT SEND

### Purpose of this session

- JCQ regulations
- Examination routines
- Attendance and punctuality
- Access arrangements
- Examination timetable
- English Literature and Language Mrs Bowden
- Maths Mr Jackson
- Science Mrs Spacey
- How to support your child








#### Information for candidates

Written examinations

With effect from 1 September 2023

Published on: 1 September 2023 Revision one: 30 January 2024







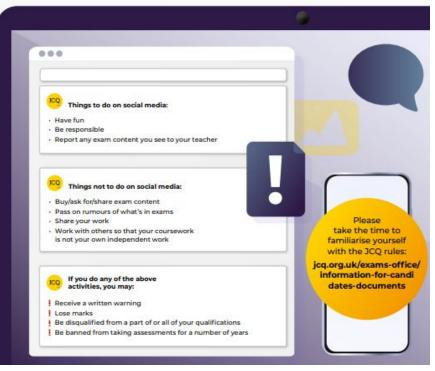
### JCQ

#### Information for candidates Using social media and examinations/assessments

#### While we like to share our experiences online, when it comes to exams, we have to be careful.

- · Sharing ideas online can be helpful when you're studying or revising
- However, sharing certain information (see information on the right) can break the rules and could affect your results
- If you're not sure what you can and can't discuss online, check with your teacher
- If you receive exam content on social media, you must tell your teacher
- Don't be caught out by scammers selling fake exam papers





https://www.jcq.org.uk/exams-office/information-for-candidates-documents/

### JCQ exam regulations

All students will receive a copy of the JCQ Information for candidates

- Students must arrive with their own pens, pencil, ruler, rubber, calculator.
- Equipment must be in a see-through pencil case or plastic bag.
- Water in a clear bottle is permitted, any label must be removed.
- Calculator case covers should be placed on the floor beside the desk.
- Mobile phones must be turned off and left in bags. \*
- Watches (smart or otherwise) can not be worn, they should be left in bags too.
- Once in the exam room students must not communicate with other students.
- Students must not leave the exam room unaccompanied.

Invigilators are there to make sure the regulations are adhered to, their instructions must be followed. Invigilators are also there to help students. Students should raise their hand if they need anything, or if they realise they are still wearing their watch or their phone is still in their pocket.

Joint Council for Oualifications

### Our examination routines

Breakfast available from 8am in the Heart. This is quiet time to compose and check equipment / visit bathroom etc. Some breakfast revision sessions will also take place on the day of the exam, but these will focus on calming nerves and providing reassurance from teachers

#### 9am exams

Morning Line up 8.40am Students will be taken straight from line up into the exam hall for a 9am start.

#### Afternoon exams line up at 1pm.

Students line up in the quad or theatre Taken to exam hall for 1.15pm\*\* start

Exams that finish between 2.30pm and 3pm students will be allowed to leave the site early. Parents will be advised via classcharts.

## Our examination routines

Students must wear full and correct uniform in all exams. They can remove their blazer once they are seated.

Shoes must be worn, not trainers.

Uniform infringements will be addressed and spares will be issued to wear before they can enter the exam hall.



### Punctuality to exams

Students must arrive on time for their exam. Late arrival causes a number of issues:

- They may not be allowed to start the exam if they have missed the short window permitted by JCQ
- It disrupts students who have started the exam.
- They will miss the introduction and important information from the invigilator
- They will have less time to complete the exam.

If your child is running late, please call the switchboard and get a message to the year team and exam team.

If your child is absent at the start of the exam, you will receive a phone call / in touch, please support us in locating your child if this happens to you.

Make sure your child gets themselves into an efficient morning routine which allows time to get ready, eat, travel and arrive ready to start the exam on time.

### Attendance to exams



If your child misses an exam, they will not be able to sit it (this exam series). They will receive an X instead of a grade.

If your child misses one paper from an exam series, an average across all of the papers will be taken to provide them with a grade.

Please make sure your child attends every exam that they are entered for.

### together. thrive pu đ endeavour pire S ۵

0

### Access Arrangements

Exam Access Arrangement means a student will receive an additional arrangement that falls in line with their individual need and their normal way of working, or a medical need. All Exam Access Arrangement must adhere to the strict rules and regulations of the JCQ and exist to ensure all students have an equal opportunity during assessments and examinations.

- Seating near door or near back in the hall
- Quiet room
- Reader /scribe TA SEND / EHCP
- DocsPlus word processing/ reader/scribe
- Extra time most often 25% extra
- Overlays / changes in screen colour
- Supervised rest breaks

Students have received an information booklet, training and guidance on how to use their AA.

Teachers ensure AA are incorporated into classroom practice and become a normal way of working.

### Controlled assessments and practical exams

Some of our level 2 courses included controlled assessments, Speaking tests or practicals as part of their assessment process. This includes:

Catering (Feb 2024) Performing Arts exam - Evening performance Art / Textiles 9th and 10th May\*\* MFL - French and German. w/c 7th May

Students enrolled on these courses will complete their assessments prior to the 'official' exam season. These will take place during the school week and their teachers will provide the details.



togethei

thrive

and

endeavour

aspire

0

### Exam timetable and lessons

All students have been given a personalised report with details of their examination entries. Please check this for accuracy and report any discrepancies to Mrs Bailey.

The first exam is GCSE Biology on Friday 10th May and the last exam is on Thursday 20th June.

The summer exam timetable is available on the School website and students have been give a paper copy.





Normal timetabled lessons will continue up to and during the summer GCSE examinations. This is to maximise learning opportunities in the classroom with subject specialist teachers. Students will not have study leave prior to or during the main part of the examination period.

The last GCSE exam is on the Thursday 20th June. Please do not book holidays, appointments or time away from school before this date as it will not be authorised and it may impact on your child's learning.

Students will not be required in school after Thursday 20th June, unless they have unfinished coursework or assignments that need to be completed.



### Advice from our Sixth Form students

#### Lauren, Ella and Finn

What revision strategies did you find most useful?

What help or advise did you need from your teachers?

What help or support did you need from your parent(s)?

How did you ensure your revision at home was successful?

What advice would you give a Y11 student who is about to sit their exams?



### GCSE Maths Year 11

Mr Jackson



### Faculty Leader Mr Jackson

cjackson@glossopdale.school

### Key Stage 4 Leader Mr Hazlehurst ahazlehurst@glossopdale.school

Maths

#### Paper 1: non-calculator

#### What's assessed

Content from any part of the specification may be assessed

#### How it's assessed

- written exam: 1 hour 30 minutes
- 80 marks
- non-calculator
- 331/3% of the GCSE Mathematics assessment

#### Questions

A mix of question styles, from short, single-mark questions to multi-step problems. The mathematical demand increases as a student progresses through the paper.

#### Paper 2: calculator

#### What's assessed

Content from any part of the specification may be assessed

#### How it's assessed

- written exam: 1 hour 30 minutes
- 80 marks
- calculator allowed
- 331/3% of the GCSE Mathematics assessment

#### Questions

A mix of question styles, from short, single-mark questions to multi-step problems. The mathematical demand increases as a student progresses through the paper.

#### Paper 3: calculator

#### What's assessed

Content from any part of the specification may be assessed

#### How it's assessed

- written exam: 1 hour 30 minutes
- 80 marks
- calculator allowed
- 331/3% of the GCSE Mathematics assessment

#### Questions

A mix of question styles, from short, single-mark questions to multi-step problems. The mathematical demand increases as a student progresses through the paper.



Exam					Grade								
Board	Month	Year	Tier	Total	9	8	7	6	5	4	3	2	1
Edexcel	June	2023	F	240					182	147	109	71	33
Edexcel	June	2023	Η	240	203	174	<mark>1</mark> 45	112	79	47	31		

- On each paper roughly every 10 marks is a grade.
- On foundation you need 50 out of 80 for a grade 4.
- On higher you need 17 out of 80 for a grade 4.

## Maths - Our Support

- Revision classes on Monday, Tuesday and Wednesday after school for a maximum of 1 hour. Both higher and foundation are available.
- Past papers are available from the teacher.
- Staff are always available to talk one-to-one if there are particular issues.
- Revision guides are available on parent pay.

## Maths - Our Support

- Pinpoint learning which has a personalised learning record and support videos / questions.
   Students can upload marked papers to get new feedback.
- Google classroom has a higher and a foundation page. Broken down into topics (41 on the foundation page, 47 on the higher page). The codes are:
  - Higher Foundation 3qsepr4



## Maths - Revision (Student)

- Know what you don't know.
- Little and often.
- Exam paper practice
- Make sure you have all your own equipment (that includes a calculator)

## Maths - Revision (Parent)

- Take part in the revision.
- DO NOT say "I can't do maths so I can't help you.
- Make sure they have the right equipment and know how to use it.
- Encourage them to ask their teacher if they are unsure in anyway.
- Be calm and supportive.



• It is never too late to start!!

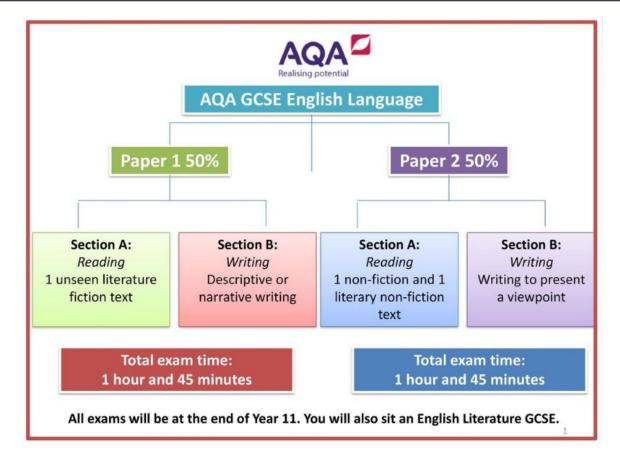
### GCSE English

Year 11

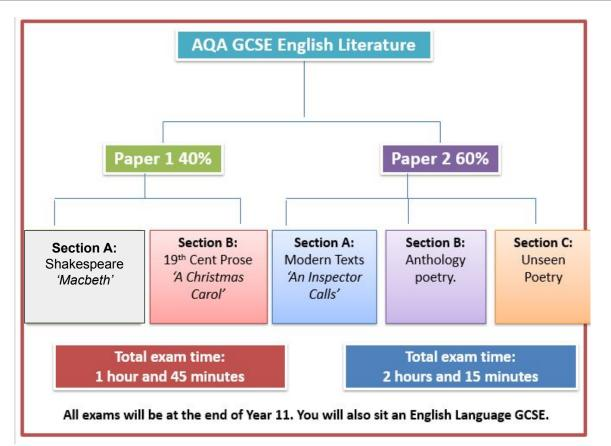
AAHT English & Literacy: Mrs Bowden

Deputy English Lead: Miss Osbaldiston

### English Language








Revision
 classes every
 Monday and

Wednesday

3-4pm



• We have put together a table full of revision resources outside the Library



# thrive together and endeavour aspire


We create a monthly revision plan to explicitly teach students what and how to revise.

Week	Homework	Revision (you must re-read A Christmas Carol)	Essay revision
w/c 4.12.23	Homework <u>here</u>	Re-read A Christmas Carol. You might choose to listen to this audiobook and track the text as you listen. Audiobook <u>here</u> . Read/listen for 1 hour this week. Break this up into manageable chunks!	After the Christmas holidays, you are going to write an essay on the theme of redemption in A Christmas Carol.
w/c 11.12.23	Homework <u>here</u>	Re-read A Christmas Carol. You might choose to listen to this audiobook and track the text as you listen. Audiobook <u>here</u> . Read/listen for 1 hour this week. Break this up into manageable chunks!	Revise <u>this knowledge sheet</u> and <u>these essay help sheets</u> to help you with your essay!
w/c 18.12.23	Homework <u>here</u>	Re-read A Christmas Carol. You might choose to listen to this audiobook and track the text as you listen. Audiobook <u>here</u> .	

and **thrive** together. endeavour To **aspire**,

We have created flashcards for all texts and poems with the expectation that all students create their own and revise from

them!




## **thrive** together and endeavour aspire 0

 Your child has seen not one, not two but

### **THREE**

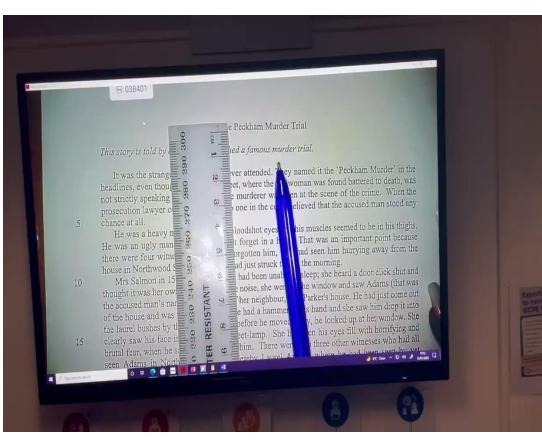
theatre performances.



### together thrive and endeavour pire, asl 2



- $\cdot$  Black or blue pen.
- · Highlighter.
- A ruler for tracking the text! This is a key reading strategy we use from Year 7 -Year 11.




### Revision guides




CGP: GCSE AQA English Language Complete Revision and Practice.

ISBN 978 1 78294 414 0



Snap Revision: Writing.

ISBN 978 0 00 824233 6



Snap Revision: A Christmas Carol.

ISBN 978 0 00 824711 9



The Workbook


CGP: GCSE AQA English Language Workbook.

#### ISBN 978 1 78294 370 9

#### SSNAP REVISION MACBETH CITICAL CITICAL

Snap Revision: Macbeth.

ISBN 978 0 00 8247089



REVISE TREKY TOPKS II A SNAP Snap Revision: Power and Conflict.

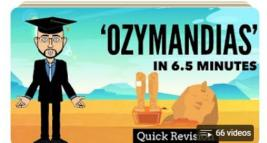
ISBN 978 0 00832010 2

0

## English revision: student

#### Between now and the GCSE exams, you should see your children:

- Creating flashcards with: key quotations, themes, plot points, characters
- Creating mind maps and timelines to track events and themes
- Engaging in mock exam papers and attempting exam questions
- Reading through their English notes
- Re-reading set texts and listen to audiobooks
- Watching YouTube guides



AQA 'Power and Conflict' Poetry Mr Bruff · Playlist

'Ozymandias' in 6.5 Minutes: Quick Revision • 6:34 Percy Shelley's 'Ozymandias': Mr Bruff Analysis • 21:38

VIEW FULL PLAYLIST

### English revision: parent

You could:

- Ask questions about the stories of the literature texts
- Watch adaptations of the literature texts
- Encourage your children to complete small, manageable chunks of revision and check their work with them







The Readers' and Writers' Lounge.

Year 11 GCSE Audiobook of An Inspector Calls. For revision, it is a



Act one | Act Two | Act Three

# **GCSE** Science

Faculty Team Leader: Mrs Spacey Deputy Faculty Team Leader: Miss Smith



### **Science Routes**

### Separate Science

### 3 GCSE different grades

### Combined Science Trilogy (2 GCSE)



Biology 2 papers



Biology 2 papers



Chemistry 2 papers



Chemistry 2 papers



Physics 2 papers



Physics 2 papers



The students will sit <u>6 exam papers</u>

- 1 hour and 15 minutes
  - •2 Biology
  - •2 Chemistry
  - 2 Physics

The students will be awarded 2 GCSE

- If they achieve a high grade 5 = <u>5 6</u>
- If they achieve a medium grade 5 = <u>5 5</u>
- If they achieve a low grade 5 = <u>5 4</u>



### The students will sit **<u>6 exams</u>**

1 hour and 45 minutes

- 2 Biology
- •2 Chemistry
- 2 Physics

The students will be awarded 1 GCSE for each science

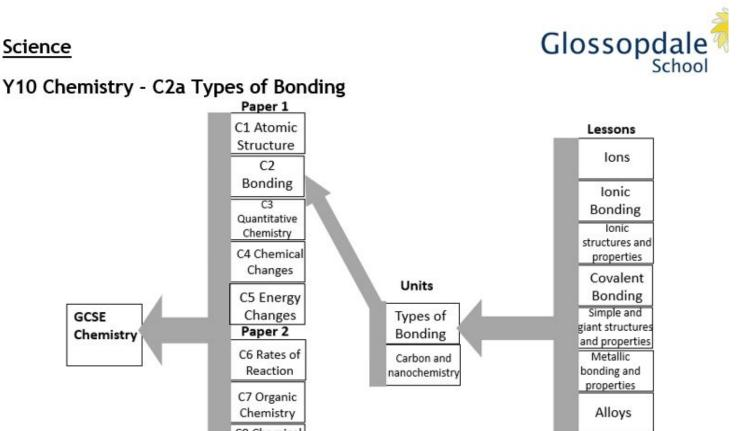
- They could achieve a grade **5** in Biology
- They could achieve a grade 7 in Chemistry
- They could achieve a grade **9** in Physics

### Trilogy student checklist 2

### **21** Practicals

10.2.1	Microscope
10.2.2	Osmosis
10.2.3	Enyzmes
10.2.4	Food tests
10.2.5	Photosynthesis
10.2.6	Reaction time
10.2.7	Field Investigation
10.2.8	Making Salts
10.2.9	Electrolysis
10.2.10	Temperature change
10.2.11	Rate of reaction.
10.2.12	Chromatography
10.2.13	Water purification.
10.2.14	Specific heat capacity
10.2.15	Resistance.
10.2.16	I–V characteristics
10.2.17	Density
10.2.18	Force and extension
10.2.19	Acceleration.
10.2.20	Waves
10.2.21	Radiation and absorption





## Knowledge Organizers

Aseptic rechnique

Chen microscor

Disobiontoges

In all of the booklets the front page has a knowledge organiser.

This gives the basic information needed for each topic.



# Key questions At does prokaryotic mean? Parities and differences

What is the magnification

How many Hm are ;

What does ce.

and animal cells

Ansi

membrane

oblasm

5

In all of the booklets the second page has a set of key questions.

wall, vacuole and This allows for quick memory recall of the basic facts.



### Low demand key knowledge quizzes

On the year 11 Google Classroom there is a page with all the links to the low demand key knowledge quizzes.

These are usually multiple choice or one word answer questions.

If the students get all of these questions right they should achieve at least a grade 4.


We have looked at all past papers and collated the questions that are continually assessed.



### Homework booklets

Retrieval quizzes which can be completed as part of their revision. Exam questions. Past papers from AQA and mark schemes.

SCSE Retrieval







Online resources

- Primrose kitten
- Educake quizzes
- Bitesize science
- Seneca
- Freesciencelessons
- Bozeman
- FuseSchool

CGP revision guides

## **Revision Advice**

Revision Guides

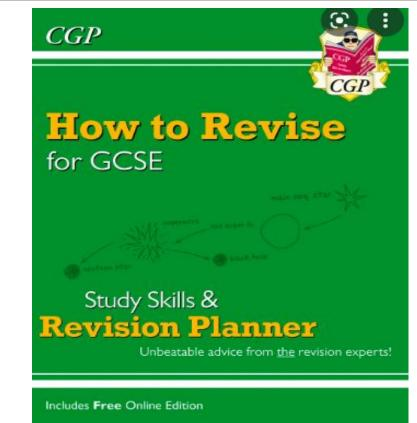


Order online via your Parent Pay account

Students can then collect their books from Mrs Hoyle in the Year 11 office (end of English corridor)

# How to Revise

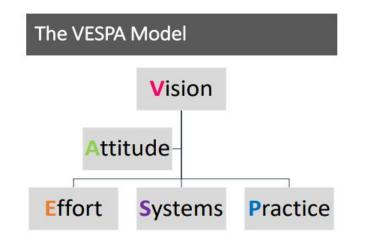
Making a start Revision techniques Get to know the exams Know your subject On the day In the exam



# GCSE mindset

The GCSE Mindset 40 activities for transforming student commitment, motivation and productivity Steve Oakes and Martin Griffin

🗔 1 GCSE Mindset - Start with the why
🌄 2 GCSE Mindset - Mapping the Journey
🌄 3 GCSE Mindset - Leading and Lagging indicators
S 4 GCSE Mindset - The Three Phases of Practice
5 GCSE Mindset - Agency and Efficacy
S 6 GCSE Mindset - Effort is Relative
S 7 GCSE Mindset - Fight or Flight
S GCSE Mindset -Changing lanes, finding the flow
S 9 GCSE Mindset - First Aid Kit







## Weekly study timetable

Support your child by helping them to organise their home study time. Allocate time each day for revision and independent study. Make sure they are able to work without distractions and build in 'rewards' to help them to remain focused and motivated.

er 11 Study Timetable

Monday	Tuesday	Wednesday	Thursday	Friday	Saturday	Sunday
School 9.00 -15.00	School 9.00 -15.00	School 9.00-15.00	School 9.00-15.00	School 9.00 - 15.00	Homework 10.00 - 12.00	General Revision 10.00 - 11.30
Homework 16.00 - 16.40	Homework 16.00 - 16.40	Homework 16.00 - 16.40	Homework 16.00 - 16.40	Homework 16.00 - 16.40	General Revision 13.00 · 14.00	Homework 12.00 - 13.30
Chemistry 17.00 - 17.40	English 17.00 - 17.40	History 37.00 27.40	Maths 17,00 - 17,40	English 17.00 17.60	General Revision 17.00 - 18.00	General Revision 16.30 - 17.30
Dinner	Dinner	Dinner	Dinner	Binner	Onner	Dinner
Maths 18.49 - 19.20	French 18,40 - 19,20	Biology 18.40 - 19.20	Physics 18.40 - 19.20	Geography 18.40 - 19.20		

Time	Monday	Tuesday	Wednesday	Thursday	Friday	Saturday	Sunday
Before school			History DSI 8am- 8.30			Sleep	Sleep
School day							
3 - 4pm	D&T NEA In school	iMedia SBa in school	Maths with CJa In School	Option B History HW and Revision at Home	Science - SCo alternate weeks IN school		Pack bag and organise for week/
4.15- 5pm	English HW and retrieval practice	Maths HW and PPQs	English - 30 mins	HW / general study time	Night Off		Option C HW and revision
5-6pm	Science HW	Option A HW and Revision	Gym / social time/ family time				General HW and complete unfinished tasks

### SCSE Exam Countdown 2024

Week commencing	Monday	Tuesday	Wednesday	Thursday	Endey	Saturday	Sunday
18th Mar				n			
25th Mar		8	37			) 	è
1st Apri				28	2		
8th April		Ô	~			-	<u>8</u>
15th April			14.		1	-	
22nd April		3	3			C	8
29th April	-		1	2	<u>22 </u>		
6th May		0	0		Biology P1 AM		<i>V.</i>

13th May	English Lit P1 AM			Maths P1 AM (non calc)	Chemistry P1 AM	
20th May	English Lit P2 AM	•	Physics P1 AM	600 Lang P1 AM	e et	
27th May						
3rd June	Maths P2 Calc AM			500 Lang P2 AM	Biology P2 PM	
10th June	Maths P3 calc AM	Chemistry P2 AM			Physics P2 PM	
17th June		· · · · ·				
24th June						
1st July	20				PROM	

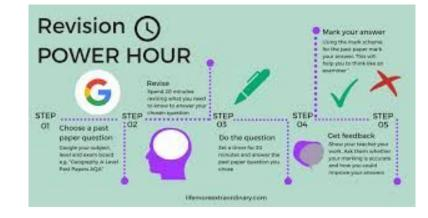
## Holidays and weekends

'Copy' the school day over into the holidays and weekends. Your child is used to this routine and it will make revision during this time easier. They can start later, 10am or 11am for example.

Block study time with breaks and lunch, which mirror a normal school day. *Remember to build micro breaks into the 1 hour sessions - see power hour structure* 

Study 1hr Study 1hr Break 20 Study 1hr Lunch 30 Study 1 hr Study 1 hr Finish






### GCSE Psychology AQA - Revision Activities 2024 - 11B and 11B psychology

Date	Read this		Watch this	Named studies. You need to know these in more detail.	Test yourself - Mini quizzes to complete	Exam question to answer. Use your yellow book and black pen. Complete 1 section of each paper in 30 mins.
5th Feb	https://learn dojo.org/gcs e/aqa-psych ology/memo IV	1	<ul> <li>Processes of memor</li> <li>Stuctures of memory</li> <li>Memory as an active</li> </ul>	Murdock (1962) - Serial Position Curve Quizlet <u>https://quizlet.com/gb/2734204</u> <u>83/murdocks-serial-position-cu</u> <u>rve-study-1962-flash-cards/</u> <u>Bartlett War of the Ghost</u>	https://forms.office.com/e/usk QbZ6T6N?origin=lprLink https://forms.gle/Qz1AG79Z4x R2MhLX6 https://forms.gle/u4WAjkTihj6 GPQedA https://forms.gle/rmxZTy6sqW poAY4MA https://forms.gle/qWppGNMZ2 LMvMZPL7	2019 P1 GCSE PSYCHOLOGY Mark scheme here GCSE PSYCHOLOGY 8182/1 If you want to use your yellow book to write your answers, let me know. Use the mark schemes to check your answers and complete red pen rewind.

## **Revision techniques**

Flash Cards	Flow Charts	Dual Coding	
Write questions on one side and answers on the other. Try them for English, Psychology and Maths	Great for revising a sequence, try them for Science, DT and Catering	Use images and words to condense your notes. Try it in Science, Psychology and Health	
Cornell Notes	Knowledge organisers	Method of Loci (memory journey)	
Write structured notes with key words and summary points. Try them in		Use a familiar journey or place to memorise key facts. Try this in Science,	
English, History and Business	Summarise a topic on one whole page.	Catering, Sport or Geography	




RED TOTALER

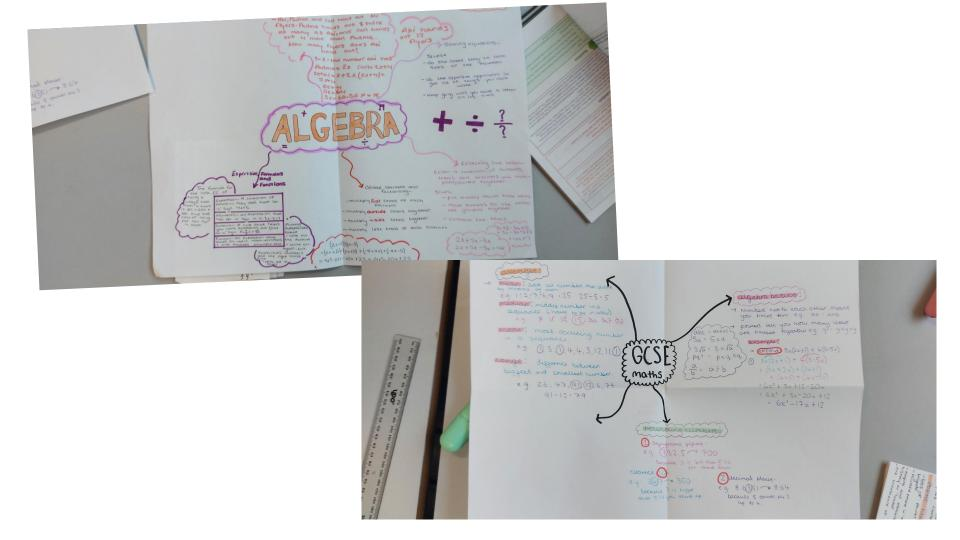
REALD SATURA

BERITER BURNER BURNER

Themeso Power of	feelings +
Content + The remains of a statue of an Egghan phareon, symbolisma powerput people and the greatest empires cannot last percuen-	Lament of Shelley V
Language -	Form + structure -D

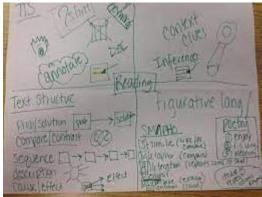
## **Examples of Y11 English Flashcards**



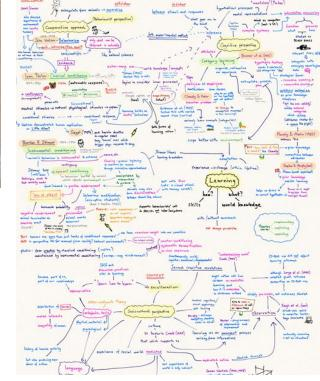


## Brain dumps (also referred to as 'blurting')

A brain dump is the act of writing down everything that comes to mind on a particular topic.



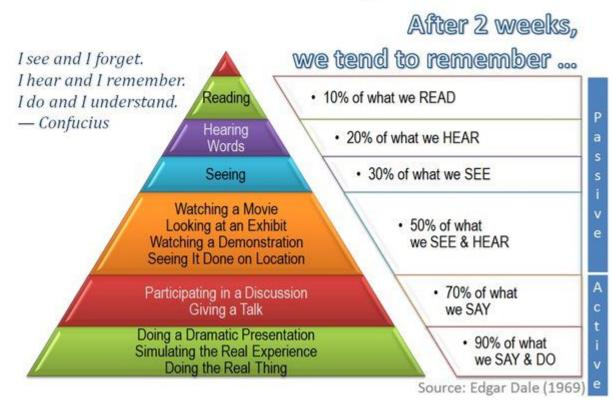
Use 2 pen colours. One for what you know, the other is knowledge you look up.



# Your memory - Making it stick

sparkinsight.com

## The Cone of Learning



You have to actively engage in learning.

Explain a topic or area that you have studied to someone else.

together and thrive endeavour aspire. 2

## Preparing for Exams



thrive together

and

endeavour

aspire,

<u>р</u>

Healthy Balanced Diet	Sleep	Exercise	
Make sure you eat a healthy and balanced diet. Don't rely on sugar and caffeine!	Keep a healthy sleep pattern. Some exams will be at 9am so make sure you train yourself to be alert at this time	Stay active during revision, run, swim, bike or gym. A walk in the sunshine will help you to feel better	
Quiet place to work	Social Support	Coping with stress	
Make sure y , well lit and organised space to revise and study.	Talk to triends and family about your revision and how you are feeling.	Monitor your stress levels, if you need help ask.	•



## In the exam



and thrive together

endeavour


To **aspire**,

Listen carefully	Watch the Clock	Panic? Try Box Breathing
Read the front page of your paper. Check its correct level. Listen to the invigilator	Pace is important. Work at a minute per mark. Keep an eye on the time. Move on when you need to.	<b>BOX BREATHING</b> <b>FOLD</b> <b>S SECONDS</b> <b>EXHALE</b> <b>S SECONDS</b> <b>S MINE SECONDS</b> <b></b>
Command Words and RTQ         Box the command words:         ist       describe       exaluate       evaluate         Underline the key information:         Words       numbers       comparisons       content       variables         Go over the question again:       Go over the question again:       make a brief plan       read over your answer         Highlight or underline the command words.       Look at the marks.       Read it all again and plan your answer carefully.	Proofread SPaG and calculations In the second secon	Stay focused Final Stay focused Don't get distracted or turn around. You will if caught get disqualified.




https://www.camhs-resources.co.uk/websites

Common issues Anxiety Stress Insomnia Sleep disorder Low mood









## Results Day - Thursday 22nd August

Doors open 10am and students can collect their printed results.

- Sixth Form enrollment
- Careers Advisor
- Interview with the local press



All results will emailed to students' school email accounts in the afternoon.

If your child cannot attend, they must write and sign a letter to name the person they are giving permission to collect them in their absence. That person should arrive on the day with the written permission and ID.

Results cannot not be posted.

# Prom, yearbook and hoodies

**Hoodies** are available now to order online via JFC sports in Hyde <u>https://jfcsports.co.uk/product/glossopdale-leavers-hoodie-2024-single-colour/</u> They'll be delivered to school for the final Y11 assembly in June.

Passport to the Prom - letters and information is being shared via Classcharts

Yearbook - This will be available to order via Parent Pay. More details to follow

Prom is booked for Friday 5th July 6pm\*\* (tbc)



# . together. thrive and endeavour To aspire,



























# Any Questions?